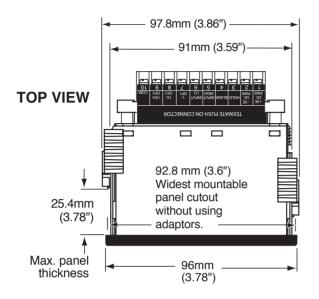
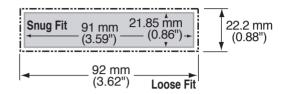


1/16 DIN 96x24mm (3.78"x0.95") Short Depth Case Dimensions and Panel Cutout

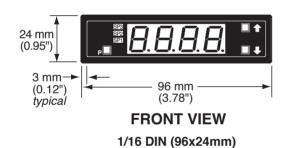


PANEL CUTOUT

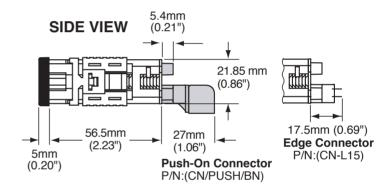
Case will mount in standard 1/16 DIN cutouts

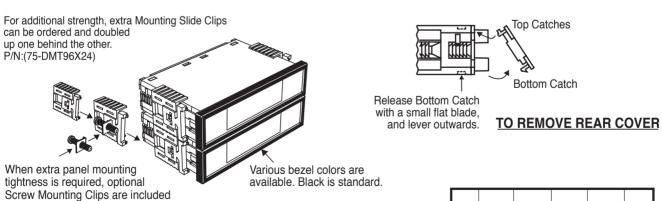


Panel adaptor plates are available to retrofit most existing panel cutouts.



which fit on the Mounting Slide Clips.





The 96x24mm case is particularly suitable for mounting in mosaic panels or insulative panels.

They can also stack mount, 2 up in existing cut-outs for 1/8 DIN (96x48mm) or 4 up in 1/4 DIN (96x96mm).

